



Discover your Voice, Tone, Style

Performers have always felt a strong affinity for the acoustic guitar because of its ability to translate the full range of a player's emotions into a sound that touches both the listener and performer. The world today contains an abundance of musical styles and fashions, and people's tastes regarding guitars are no less varied – from traditional models that have remained unchanged for decades to fashionable models that come in a variety of colors. Different musical forms, performance situations, and player ages give rise to a diverse array of needs on the part of musicians.

Ibanez takes pride in the fact that our 2011 line of acoustic guitars answers these demands. This doesn't mean we are blindly following the latest trends. For our 2011 reimaging of the Artwood series, we have added a modern sensibility while respecting tradition. The Artwood series will satisfy the player looking for a standard acoustic guitar and supply them with the extraordinary tone produced by high-quality woods.

At the same time, all of our acoustic guitars feature the attractive body shapes and specifications that Ibanez has always provided. The AEF series and Montage series both come in a beautiful range of colors while an extensive array of the EW (Exotic Wood) series gives you a large choice in a variety of precious woods.

The common thread found in each series is a design and sound that transmits the exhilaration and enjoyment of performance and provides players with value that goes far beyond expectations.

Just as no two guitars sound the same, no two players have quite the same tone. Every guitarist possesses a distinct sound that comes from the guitar they play coupled with their singular personality. Ibanez wants nothing more than to produce acoustic guitars that allow players to truly express the music inside them.

Table of Contents

Artwood 4-9	V 32
AEF 10-12	SAGE33-36
AEL 13-15	GA 37
AEG 16-17	MANDOLIN38-39
AEB 18-19	DT 39
EXOTIC WOODS 20-23	UKULELE40-41
JOE SATRIANI 24	Jam Packs42-43
STEVE VAI 25	Amplifiers 44
MONTAGE26-27	Cases, Bags & Accessories 45
TALMAN 28-29	FEATURES & ELECTRONICS46-47
PF 30-31	







AW3000WCNT

- Dreadnought Body
- Solid Engelmann Spruce Top
- Solid Mahogany Back and Sides
- Abalone Fretboard Inlay
- Rosewood Neck and Body Binding
- Abalone Rosette
- Gold Grover[®] Tuners
- with Brown Pearloid Knobs
- Natural High Gloss Finish
- *INCLUDES LIGHTWEIGHT DREADNOUGHT CASE



The Artwood series was crafted to produce a traditional as well as a modern guitar. Technology moves forward at a frantic pace and the world of guitar craftsmanship is no different. In producing the Artwood series, we've respected the rich tradition of the acoustic guitar while adding modern interpretations in our continuing search for the ultimate in guitar tone.

You'll find traditional specifications common to each model, such as a bone nut and saddle and a dovetail neck joint, as well as a neck shape that provides an easy grip. Rich tone and big sound come from the carefully selected high-quality wood used to construct the guitar. The modern design of the bridge shape efficiently transmits vibration and the simple yet elegant aesthetic touches fuse a modern design sense with a traditional feel.

It's hard to describe the warm tones and overall quality of the Artwood Series. It's an experience you must try for yourself. We invite you to take a closer look at the new 2011 Artwood series.



AC3000WCNT

- Grand Concert Body
- Solid Engelmann Spruce Top
- Solid Mahogany Back and Sides
- Abalone Fretboard Inlav
- Rosewood Neck and Body Binding
- Abalone Rosette
- Gold Grover® Tuners
- with Brown Pearloid Knobs
- Natural High Gloss Finish *INCLUDES LIGHTWEIGHT GRAND CONCERT CASE

AW3080WCNT

- Dreadnought Body
- Solid Engelmann Spruce Top
- Solid Indian Rosewood Back and Sides
- Abalone Fretboard Inlay
- Mahogany Neck and Body Binding
- Abalone Rosette
- Gold Grover® Tuners
- with Brown Pearloid Knobs
- Natural High Gloss Finish
- INCLUDES LIGHTWEIGHT DREADNOUGHT CASE

AW3000CEWCNT

- Dreadnought Body with Cutaway
- Solid Engelmann Spruce Top
- Solid Mahogany Back and Sides
- LR Baggs[®] Element[™] Pickup
- LR Baggs® EAS-VTC™ Preamp
- Abalone Fretboard Inlay
- Rosewood Neck and Body Binding
- Abalone Rosette
- Gold Grover[®] Tuners with Brown Pearloid Knobs
- Natural High Gloss Finish

*INCLUDES LIGHTWEIGHT DREADNOUGHT CASE



LR Baggs[®] Element[™] Pickup and EAS-VTC[™] Preamp with Soundhole Mounted Tone and Volume Control

The AW3000CE feature the EAS-VTC[™] Preamp – an LR Baggs[®] element™ pickup that includes volume and tone control. The alldiscrete class A endpin preamp provides a natural bass sound for a wide variety of tone. A soundhole mounting provides excellent operability, ensuring very little alteration of the body, so the natural ound of the guitar is always pristine.







AW series feature Grover®
Tuners with Bone nut



AW bridge with Bone saddle

The AW bridge includes a bone saddle that delivers a well-balanced sound.







- Dreadnought Body with Cutaway
- Solid Engelmann Spruce Top
- Rosewood Back and Sides
- Abalone Rosette
- Chrome Grover® Tuners
- Fishman® Sonicore Pickup
- Ibanez SST Shape Shifter[™] Preamp with Onboard Tuner
- Balanced 1/4" and XLR Outputs
- Natural High Gloss Finish

- Grand Concert Body with Cutaway
- Solid Cedar Top
- Mahogany Back and Sides
- Abalone Rosette
- Chrome Grover® Tuners
- Fishman[®] Sonicore Pickup
- Ibanez SST Shape Shifter[™] Preamp with Onboard Tuner
- Balanced 1/4" and XLR Outputs
- · Natural High Gloss Finish

AC300ECENT

- Grand Concert Body with Cutaway
- Solid Engelmann Spruce Top
- Mahogany Back and Sides
- Abalone Rosette
- · Chrome Grover® Tuners
- Fishman[®] Sonicore Pickup
- Ibanez SST Shape Shifter[™] Preamp with Onboard Tuner
 - Balanced 1/4" and XLR Outputs
 - Natural High Gloss Finish

AW250ECERTB

- Dreadnought Body with Cutaway
- Solid Cedar Top
- · Mahogany Back and Sides
- Wooden Rosette
- Chrome Grover[®] Tuners
- Fishman[®] Sonicore Pickup
- Ibanez SST Shape Shifter[™] Preamp with Onboard Tuner
- Balanced 1/4" and XLR Outputs
- Rustic Brown Low Gloss Finish





- Solid Engelmann Spruce Top
- Mahogany Back and Sides
- Abalone Rosette
- Chrome Grover® Tuners
- Fishman[®] Sonicore Pickup
- Ibanez SST Shape Shifter[™] Preamp with Onboard Tuner
- Balanced 1/4" and XLR Outputs
- Natural High Gloss Finish



AW300ECEDVS Dark Violin Sunburst High Gloss Finish



AW-E Features

- Dovetail Neck Joint at 14th Fret
- Solid Top
- Mahogany Neck
- Rosewood Bridge and Fretboard
- Bone Nut and Saddle
- Ibanez Advantage™Bridge Pins
- Low-Gloss Neck Finish
- D'Addario® EXP™Strings



AW300LECENT

- · Left-Handed
- Natural High Gloss Finish





Fishman® Sonicore Pickup and Ibanez SST Shape Shifter[™] Preamp with Onboard Tuner

The powerful Fishman® Sonicore pickup, complemented by the Ibanez SST Shape Shifter[™] preamp with onboard tuner, enables easy sonic manipulation using the 3-band EQ and tone shaper. Any contour is right at your fingertips. The SST also offers a phase reverse for feedback reduction.



AEF Features

- **AEF Body**
- Mahogany Neck
- Rosewood Bridge and Fretboard
- Ibanez Ivorex II[™]Nut and Saddle
- Ibanez Advantage™Bridge Pins
- D'Addario[®] EXP™ Strings

Back by popular demand, the improved feedback-resistant AEF body offers an ergonomic and comfortable shape. AEF models feature a large range of striking sunburst and solid finishes, quilted maple bodies, flamed maple tops and sides, and spruce tops. The AEF37E and AEF30E models feature pearl block and abalone fretboard inlays while the AEF18E offers a laser engraved fire rosette. For comfort, clear highs, and strong midrange punch, there's no acoustic guitar that gets it all done at such an affordable price.




Transparent Black Cherry Sunburst High Gloss Finish

Transparent Emerald Sunburst High Gloss Finish









AEL Features

- Mahogany Neck
- Abalone Rosette
- Fishman® Sonicore Pickup
- Ibanez SST Shape Shifter™ Preamp with Onboard Tuner
- Balanced 1/4" and XLR Outputs
- Rosewood Bridge and Fretboard
- Ibanez Ivorex II™Nut and Saddle
- Ibanez Advantage™Bridge Pins
- D'Addario® EXP™Strings

Fishman[®] Sonicore **Pickup and Ibanez SST** Shape Shifter™Preamp With Onboard Tuner




AEL30SE models feature the powerful Fishman® Sonicore pickup, complemented by the Ibanez SST Shape Shifter preamp with onboard tuner that easily allows you to dial in your tone. Any contour is right at your

Ibanez SPT Shape Shifter™Preamp with Onboard Tuner

(Same as SST but made for Ibanez Under Saddle Pickup)

The Ibanez SPT preamp on the AEF18E has a 3-band tone control and shape control along with a built-in electronic tuner.







AEG **AEG10NEBKF** The AEG Series' slender, single-cutaway bodies del powerful and balanced acoustic sound, unplugged **AEG10NE** through an amp or PA system. These guitars combine easy · 14th Fret Neck/Body Joint playability, classic solid and sunburst finishes and mahogany · Nylon Strings bodies with spruce or quilted maple tops to create a quality, Spruce Top workhorse acoustic guitar that will rise to any occasion. Mahogany Back and Sides Gold Classical Tuners High quality Fishman® Sonicore pickups and Ibanez SST Shape Shifter™ preamps with onboard tuners provide the AEG10NETNG sparkling tones that sound great in any venue. Tangerine High Gloss Finish **AEG Features** - AEG Body - Mahogany Neck - Abalone Rosette - Fishman® Sonicore Pickup - Ibanez SST Shape Shifter™ Preamp with Onboard Tuner - Balanced 1/4" and XLR Outputs - Rosewood Bridge and Fretboard - Ibanez Ivorex II[™]Nut and Saddle AEG25E · Quilted Maple Top Mahogany Back and Sides Ibanez Chrome Die-Cast Tuners Ibanez Advantage™ Bridge Pins

AEG25EBS Brown Sunburst High Gloss Finish

AEG25ETBK Transparent Black High Gloss Finish

AEG25ETRD Transparent Red High Gloss Finish



Fishman[®] Sonicore Pickup and Ibanez SST Shape Shifter[™] Preamp With Onbord Tuner

The powerful Fishman® Sonicore Pickup, complemented by the Ibanez SST Shape Shifter™ preamp with onboard tuner, enables easy sonic manipulation using the 3-band EQ and tone shaper. Any contour is right at your fingertips. The SST also offers a phase reverse for feedback reduction.



AEG10ETBS Transparent Blue Sunburst High Gloss Finish

AEG10EVS Vintage Sunburst

High Gloss Finish

.....

AEG10E

Mahogany Back and Sides

Ibanez Chrome Die-Cast Tuners

Ibanez Advantage™ Bridge Pins

Spruce Top



The addition of an acoustic bass in any musical situation adds a layer of warm, low-end resonance that makes songs come alive. The AEB full-sized body provides rich tones while the 32" neck scale offers the right combination of tonal warmth, easy playability and clear articulation.



AEB10EBK Black High Gloss Finish

AEB10EDVS
Dark Violin Sunburst High Gloss Finish
Fishman® Sonicore Pickup and
Ibanez SST Shape Shifter™

Bring on the low end: AEB10E models feature Fishman[®] Sonicore pickups and Ibanez SST Shape Shifter™ preamps with onboard tuners for natural-sounding bass tones.

Preamp with Onboard Tuner

AEB10ENT Natural High Gloss Finish

AEB5E

Agathis Back and Sides
Ibanez Under Saddle Pickup

Ibanez AEQ202T Preamp

with Onboard Tuner



AEB5ENT Natural High Gloss Finish


AEB Features

- 32" Scale
- AEB Body
- Spruce Top
- Mahogany Neck
- Chrome Die-Cast Tuners
- Rosewood Bridge and Fretboard
- Ibanez Ivorex II[™]Nut and Saddle



Ibanez AEQ 202T Preamp with **Onboard Tuner**

The AEB5E models feature an Ibanez under saddle pickup and Ibanez AEQ202T preamp with 2-band EQ and onboard tuner.



The universally-praised EW Series pairs gorgeous and exotic tone woods such as Monkey Pod, Spalted Mango and Burl Maple with the fantastic combo of B-Band® UST™ pickups and Ibanez SRTc preamps with chorus and onboard tuners, creating instruments that are pleasing to both the eye and the ear.



EW50MPSENT

- Solid Monkey Pod Top
- Monkey Pod Back & Sides
- Pearl Rosette
- Ibanez Gold Die-Cast Tuners
- with Brown Pearloid Knobs
- Ebony Bridge and Fretboard
- Natural High Gloss Finish

EW20SGENT

- Spalted Mango Body
- Abalone Rosette
- Ibanez Chrome Die-Cast Tuners
- Rosewood Neck and Body Binding Rosewood Bridge and Fretboard
 - Natural High Gloss Finish

- Burl Maple Body
 - Abalone Rosette
 - Ibanez Chrome Die-Cast Tuners

EW20MBENT

- Rosewood Bridge and Fretboard
- Natural High Gloss Finish

EW2012ASENT

- · 12-string
- · Figured Ash Body
- Abalone Rosette
- Ibanez Chrome Die-Cast Tuners
- Rosewood Bridge and Fretboard
- Natural High Gloss Finish

EW Features

- Mahogany Neck
- B-Band[®] UST™Pickup
- Ibanez SRTc Preamp
- Balanced 1/4" and XLR Outputs
- Ibanez Ivorex $\mathbf{II}^{\scriptscriptstyle\mathsf{IM}}\mathbf{Nut}$ and Saddle
- Ibanez Advantage™Bridge Pins
- D'Addario® EXP™ Strings



- Quilted Maple Body
- Abalone Rosette
- Ibanez Chrome Die-Cast Tuners Rosewood Bridge and Fretboard
- · Natural High Gloss Finish

- Zebra Wood Body
- Abalone Rosette Ibanez Chrome Die-Cast Tuners
- Rosewood Bridge and Fretboard
- Natural High Gloss Finish
- Figured Ash Body
- Abalone Rosette
- Ibanez Chrome Die-Cast Tuners Rosewood Bridge and Fretboard
- Natural High Gloss Finish

- · Left-Handed
- Figured Ash Body Abalone Rosette
- Ibanez Chrome Die-Cast Tuners
- Rosewood Bridge and Fretboard
- Natural High Gloss Finish



B-BAND[®] UST[™] Pickup and Ibanez SRTc Preamp with Chorus, Variable Phase Reverse, and Onbord Tuner

The biggest advantage on the Ibanez SRTc preamp is that you can instantly get beautiful chorus sound with the push of one button.

- EW Body with Cutaway

- with Chorus and an Onboard Tuner



The EWC Series features a body that's smaller and shallower than the original EW's, but no less tuneful. EWC's combine woods like Ebony and Figured Ash with the same high-quality electronics as the larger EW series.

EWC Features

- Mini EW Body with Cutaway
- Mahogany Neck
- Abalone Rosette
- Ibanez Chrome Die-Cast Tuners
- B-Band® UST™Pickup
- Ibanez SRTc Preamp with Chorus and an Onboard Tuner
- Balanced 1/4" and XLR Outputs
- Rosewood Bridge and Fretboard
- Ibanez Ivorex II™Nut and Saddle
- Ibanez Advantage™Bridge Pins
- D'Addario® EXP™ Strings

B-BAND[®] UST^{IM} Pickup and **Ibanez SRTc Preamp**

chorus sound with the push of one button.

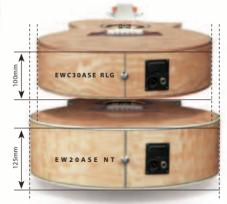


EWC Body

with Chorus, Variable Phase Reverse, and Onboard Tuner

The biggest advantage on the Ibanez SRTc preamp is that you can instantly get beautiful





EWC30ASERLG Figured Ash Body

.....

EWC30EBENT

Natural High Gloss Finish

Resonant Low Gloss Finish

Mahogany Neck and Body Binding

Mahogany Neck and Body Binding

Ebony Body

The EWC's relatively compact body offers more comfortable playability.



EWN28KOENT

- Koa Body
- Natural High Gloss Finish

EWN28BGENT

- Bubinga Body
- · Natural High Gloss Finish

EWN28SYENT

- Flamed Sycamore Body
- Natural High Gloss Finish

The Ibanez EWN Nylon-string series brings together comfortable nylon strings, thinner necks than standard classical guitars and beautiful flamed sycamore, koa and bubinga to create instruments that feel and play like the smoothest classical guitar you've ever held.

EWN Features

- Nylon Strings
- Thinline Mini EW Body with Cutaway
- 14th Fret Neck/Body Joint
- Mahogany Neck
- Mahogany Neck and Body Binding
- Laser-Engraved Wood Rosette
- Gold Classical Tuners
- B-Band® UST™ Pickup
- Ibanez SRTc Preamp
- with Chorus and an Onboard Tuner
- Balanced 1/4" and XLR Outputs
- Rosewood Bridge and Fretboard
- Ibanez Ivorex II™ Nut and Saddle
- D'Addario® EXP™ Classical Strings



EWB Features

- 34" Scale Neck
- EW Body with Cutaway
- Cordia Body
- Mahogany Neck
- Abalone Rosette
- Chrome Die-Cast Tuners
- Fishman[®] Sonicore Pickup
- Ibanez SRTc Preamp with Chorus and an Onboard Tuner
- Balanced 1/4" and XLR Outputs
- Rosewood Bridge and Fretboard
- Ibanez Ivorex II™Nut and Saddle
- D'Addario® EXP™ Strings



phase switch, and a built-in tuner with LED display. The unique design allows easy battery access.

ranges while boosting treble and bass.

FISHMAN



" The new Euphoria is made to be sleek and thin with a large acoustic electric sound. Its size gives it a bright crisp tone that allows it to sit on top of a mix."



Fishman® Acoustic Matrix Undersaddle Pickup with Aura® IC

The EP10 includes a Fishman® Matrix™ Undersaddle Pickup that features the amazing Aura® Image Casting (IC) Technology. The system comes with four Aura® IC images created specifically for Steve. Aura® Image Casting Electric (ICe)

Technology was used to create four ethereal and rich acoustic tones. Each image was generated using a full body guitar, top-shelf microphones and an undersaddle pickup in a professional recording environment. The EP10 is also fitted with a compact preamp with simple volume and tone controls that are just right for a lightweight and thin body performance guitar.

EP10-BP

- Special Thin Body
- Solid Engelmann Spruce Top
- Solid Mahogany Back and Sides
- Mahogany Neck
- Original Metal Plate Rosette
- "Tree Of Life" Fretboard Inlay
- · Rosewood Bridge and Fretboard
- Gold Grover® Tuners with Brown Pearloid Knobs
- Fishman[®] Acoustic Matrix™ Pickup
- Fishman® Aura® IC Preamp
- Steve Vai original pre set sound
- Ibanez Ivorex II™ Nut and Saddle
- Ibanez Advantage™ Bridge Pins
- Black Pearl High Gloss Finish

EP5-BP

Steve Vai Signature

- Special Thin Body Solid Engelmann Spruce Top
- Mahogany Back and Sides
- Mahogany Neck
- Original Design Rosette
- Rosewood Bridge and Fretboard
- Fishman[®] Sonicore Pickup
- Ibanez AEQ210TF Preamp with Built-in Tuner
- Ibanez Gold Die-Cast Tuners with Brown Pearloid Knobs
- Special "Vai" 12th fret Inlay
- Black Pearl High Gloss Finish





Fishman[®] Sonicore Pickup and Ibanez AEQ210TF Preamp

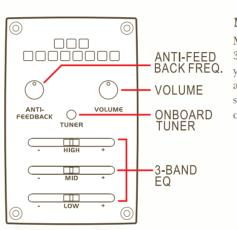
The EP5 features a Fishman® Sonicore Pickup and an Ibanez AEO210TF preamp designed especially for thin bodies. Its simple 2-band control makes adjusting the sound easy and provides plenty of bottom. A phase switch for reducing feedback and a user-friendly onboard tuner are also provided.

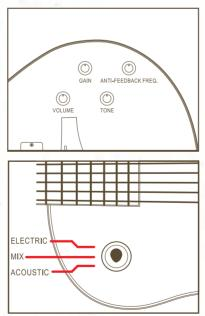




Montage of Sound

Guitarists are often called upon to cover all sorts of sounds and textures: acoustic, electric, rhythm, lead. Unfortunately, this usually results in a car full of extra gear. Not anymore: The Montage is a complete sonic arsenal for those busy working musicians. You can get any sound, from purely clear acoustic to heavily distorted electric and everything in between, in just one guitar. Your dilemma is now no longer an issue. Just grab one Montage series guitar, and you're set for the gig.





Montage Controls

The under saddle pickup and the 3-band EQ with anti-feedback control, delivers clear acoustic tones without compromise. The magnetic pickup and gain control gives you the distorted electric guitar sound instantly.

Montage Features

- Ibanez Original MSC Body
- Mahogany Neck
- Ibanez AP10 Magnetic Pickup and Ibanez Under Saddle Pickup
- Ibanez Original M300 Preamp with Onboard Tuner
- Rosewood Bridge and Fretboard
- Ibanez Ivorex II[™]Nut and Saddle
- Ibanez Advantage™Bridge Pins
- D'Addario® EXP™Strings



MSC350PW Pearl White High Gloss Finish

Talman

Our double-cutaway Talmans are perfect for the electric guitarist who wants to gain the full tones of an acoustic guitar without losing the comfort and playability of an electric.

Talman Features

- Talman Double Cutaway Body
- Mahogany Neck
- Rosewood Bridge and Fretboard
- Ibanez Ivorex II™ Nut and Saddle
- Ibanez Advantage™Bridge Pins



Ibanez AP2 magnetic soundhole pickup and AEQ200M preamp with 2-Band EQ on TCM50VBS.

TCM50VBS

- · Figured Ash Top
- Mahogany Back and Sides
- · Ibanez Chrome Die-Cast Tuners
- Ibanez AP2 Magnetic Pickup
- Ibanez AEQ200M Preamp with 2-Band EQ
- · Vintage Brown Sunburst High Gloss Finish



TCY20EVV Vintage Violin High Gloss Finish

TCY20ETRS
Transparent Red Sunburst High Gloss Finish



Ibanez AEQ200T Preamp

The Ibanez AEQ200T 2-Band tone control with built-in tuner is optimized for use with Ibanez Under Saddle Pickups. The 7 segment LED display enables you to tune, wherever and whenever necessary.




28

PF

With PF Performance acoustic and acoustic-electric guitars, you get professional features, quality, and great sound at extremely inexpensive prices backed by the Ibanez name and limited lifetime warranty. The new PF30SNT features a Solid Spruce top and its electric acoustic counter-part, PF30SECE comes equipped with Fishman® Sonicore pickups and Ibanez preamps usually found in more expensive guitars. And the value continues with PC25WC, featuring a beautiful Grand Concert body, and the PF25WC, which boasts a full Dreadnought body and comes with a hard shell case, available in your choice of pure acoustic and acoustic electric models.










There is no rule that your first guitar can't sound and look great. The Sage Series features a selection of body shapes: dreadnought, grand concert and jumbo. Several beautiful sunburst finishes combined with large, classic pickguards contribute to the Sage's understated vintage styling. In appearance, sound, and playability, the Sage Series, including the SGE acoustic/electric models, sets a new benchmark in entry-level guitars.

SAGE Features

- Mahogany Neck
- Mahogany Back and Sides
- Pearloid Rosette
- Ibanez Chrome Die-Cast Tuners
- Rosewood Bridge and Fretboard
- Ibanez Ivorex II™Nut and Saddle
- Ibanez Advantage™Bridge Pins





AP3 Magnetic Pickup & Ibanez AEQ200MT Preamp

The AP3 magnetic pickup is specially designed to attach to the soundhole of Sage models and produces fat and warm sound, complemented with the AEQ200MT preamp, which has a 2-band tone control and an onboard tuner as well.

32





SAGE

SAGE Features

- Mahogany Neck
- Mahogany Back and Sides
- Pearloid Rosette
- Ibanez Chrome Die-Cast Tuners
- Rosewood Bridge and Fretboard




GA Features

- Spruce Top
- Mahogany Neck
- Classical Mosaic Design Rosette
- Ibanez Ivorex II $^{\scriptscriptstyle\mathsf{TM}} Nut$ and Saddle
- Natural High Gloss Finish



The Ibanez GA Series classical guitars take the guesswork out of finding an affordable, great-sounding classical guitar that's easy to fret and play. Whether you are looking for a traditional classical-sized instrument or a comfortable nylon-string beginner guitar, the GA models are extremely well-constructed, affordable and have the pristine tonality and playability of much more expensive instruments.

GA6CE Classical Body with Cutaway Mahogany Back and Sides Gold Classical Tuners Rosewood Bridge and Fretboard - Ibanez Under Saddle Pickup Ibanez Preamp with 4-Band EQ **GA5TCE** Thinline Classical Body with Cutaway Mahogany Back and Sides Gold Classical Tuners Rosewood Bridge and Fretboard · Ibanez Under Saddle Pickup Ibanez Preamp with 3-Band EQ · 14th Fret Neck/Body Joint Narrow Nut (46mm width vs. Traditional 52 mm Classical width) GA5 Classical Body Mahogany Back and Sides Chrome Classical Tuners Rosewood Bridge and Fretboard GA3 Classical Body Catalpa Back and Sides Chrome Classical Tuners



M522SBS

Pearl Block Inlay

with Pearloid Knobs

Gold Tuners

Solid Sitka Spruce Top

Flamed Maple Back and Sides

Brown Sunburst High Gloss Finish

F-Style Body

M511SBS

Solid Spruce Top

Maple Back and Sides

with Pearloid Knobs

Brown Sunburst High Gloss Finish

A-Style Body

Gold Tuners

Mandolins have been gracing music since the seventeenth century and their popularity is a testament to their unique, crisp sound. With F-Style and A-Style bodies, we offer six mandolins, from the traditional pure acoustic to the acoustic electric option, all in attractive classic finishes like Brown Sunburst and Dark Violin Sunburst. From Maple necks, Rosewood bridges and fretboards, and your choice of Solid or laminate Spruce tops, there's a mandolin for any melody you want to play.



*WMC hardshell case sold seperately

Mandolins Features

- Maple Neck
- Rosewood Bridge and Fretboard

DT Features

- Spruce Top
- Mahogany Back and Sides
- Mahogany Neck
- Ibanez Chrome Die-Cast Tuners
- Rosewood Bridge and Fretboard
- Ibanez Ivorex II™Nut and Saddle
- Ibanez Advantage™Bridge Pins
- Natural High Gloss Finish

These full-toned mini dreadnoughts are ready to hit the road and don't take up much room. The pure acoustic DT100E features mahogany back and sides and Ibanez onboard tuner. The acoustic-electric DT100ECENT adds an Ibanez EW-style cutaway for easier upper fret access and an Ibanez under can plug in. Great for both young students and older tour-bus veterans.





DT100ECENT(left)to **AW Dreadnought**

The DT100E features an onboard tuner for instant tuning.



Size Comparsion	Width	Depth	Length	Neck
Dreadnought	15.75"	4.75"	20.0"	25.1"
Mini Dreadnought	12.5"	3.5"	16.0"	22.5"



M510EDVS Dark Violin Sunburst High Gloss Finish



Brown Sunburst High Gloss Finish



M510DVS Brown Sunburst High Gloss Finish Dark Violin Sunburst High Gloss Finish





UEW30RWE

- Concert Style EW Body with Cutaway
- Rosewood Body
- Abalone Rosette
- Ibanez Under Saddle Pickup
- Ibanez UK300T Preamp
- Chrome Grover® Open Gear Tuners
- Natural High Gloss Finish
- Padded Gig Bag included

UEW20SGE

- Concert Style EW Body with Cutaway
- Spalted Mango Body
- Abalone Rosette
- Ibanez Under Saddle Pickup
- Ibanez UK300T Preamp
- Gold Grover® Open Gear Tuners
- Natural High Gloss Finish
- Padded Gig Bag included

UEW20SG

- Concert Style EW Body with Cutaway
- Spalted Mango Body
- Abalone Rosette
- Gold Grover® Open Gear Tuners
- Natural High Gloss Finish
- Padded Gig Bag included

UEW10QM

- Concert Style EW Body with Cutaway
- Quilted Maple Body
- Abalone Rosette
- Chrome Grover® Open Gear Tuners
- Natural High Gloss Finish
- Padded Gig Bag included

The sweet-toned, nylon-stringed ukulele originated in 19th century Hawaii. It gained great popularity in the U.S. during the early 20th century, and from there spread internationally. Ibanez is pleased to offer seven different models, including two with electronics. Our lineup includes soprano and concert-size ukuleles, which bring the rich, textured sounds to your fingertips.



Ibanez UK 300T Preamp

The UK-300T Ukulele preamp is equipped with a 2-band EQ for adjusting bass and treble. It also includes a built-in onboard tuner to ensure stable performance every time you hit the stage.



- Soprano Style Body
- Koa Body
- Abalone Body Binding
- Abalone Rosette
- Gold Grover[®] Tuners with Black Knobs
- Natural High Gloss Finish
- Padded Gig Bag included

UKS10

- Soprano Style Body
- Sapele Body
- Chrome Open Gear Tuners
- Natural Low Gloss Finish
- · Gig Bag included



- Concert Style Body
- Sapele Body
- Chrome Open Gear Tuners
- Natural Low Gloss Finish

Gig Bag included

Jam Packs are perfect for beginning students and come with "Everything



IJV100SNT

Natural High Gloss Finish

IJV50 Includes: V50NT Guitar, Gig bag, Jam Pack Quick Start IJV50 Electronic Tuner, Guitar Strap, Accessories Pouch and Guitar Picks. Quick Start Obons V50NT Dreadnought Body Spruce Top Agathis Back and Sides Chrome Tuners Rosewood Bridge and Fretboard Mahogany Neck V30NT Ibanez Ivorex II™ Nut and Saddle 22"scale Ibanez Advantage™ Bridge Pins Small Dreadnought Body Natural High Gloss Finish Spruce Top Agathis Back and Sides Chrome Tuners Jam Pack Quick Start IJV30 Rosewood Bridge and Fretboard Mahogany Neck Ibanez Ivorex II™ Nut and Saddle Ibanez Advantage™ Bridge Pins Natural High Gloss Finish banes Quick Start

IIC30

- 3/4 Classical Body
- Spruce Top
- Catalpa Back and Sides
- Classical Mosaic Design Rosette
- **Chrome Classical Tuners**
- Mahogany Neck
- Ibanez Ivorex II™ Nut and Saddle





Jam Pack Quick Start IJC30

Guitar, Gig bag, Electronic Tuner and Accessories Pouch.

IJV100SBK



T35 Troubadour **Control Panel**

Troubadour series feature "Mode switch on T35 and T20 and "Middle Shape" control on T10, both of which make the tonal character change instantly. Troubadour also features onboard chorus with depth and speed control, and MORE!!!

Amplifiers Troubado Total Immersion

What's the one thing that almost all small venue musicians strive for when it comes to amplifiers? Some might say "pure immersive tone", which would undoubtedly be followed by "portability". The Ibanez T- Series Acoustic Guitar Amplifiers deliver exactly that, along with the striking appearance of a hand-crafted boutique amplifier. Whether you're strumming away at the local coffee shop or playing weekly gigs at a religious venue, the sounds of the T-Series will fill the room. Plus, you won't have to break your back getting your amp in and out. The Ibanez T-Series was designed with portability in mind.



HARDSHELL FITTING Cases Genuine Ibanez Cases Only genuine Ibanez cases and bags are designed specifically to fit and protect your Ibanez acoustic guitar. **MTAMA**

CASE MODELS AC, AES, EWC, SGT110. MONTAGE AC100C AFG10C AEG. EWN. GA5TCE AEL, EW FWR50C FWR GA (except GA5TCE) SGT130, SGE All Dreadnoughts, AEF TM50C Talman A Style Mandolin WMFC F Style Mandolin

GIG BAG FITTING

BAG MODELS ISAB501BK Dreadnought ISAJB501BK Jumbo ISCB501BK Classical ISABB501BK Acoustic Bass

Ibanez

ISAB501, ISCB501, ISAJB501, ISABB501

· Affordable gig bag with standard padding for Ibanez guitars

MS200 Straight Stand **MS200D** Straight Stand **MS205** Boom Stand MS205ST Short Boom Stand

Mic Stands

For mic-ing vocals, guitars and amps, these stands

from TAMA, the Strongest Name in Drums, offer

fast set up, stability, and roadworthy durability.

70WG · Gig bag for dreadnought guitars

ABP Gig Bag with BACKPACK

- Deluxe gig bag for Ibanez dreadnought acoustics
- Water-resistant exterior
- · Super-thick, soft-padded interior
- Removable back pack



T10 Troubadour

Guitar Input, CD/AUX Input leadphones/Line Out

205(W) x 258(H) x195(D) (mm)

T20 Troubadour

aled Back Cabinet, Tilt-up System 3 Band Eq w/Sweepable Mid Natural Mode/Shaped Mode Chorus w/Depth & Speed Control, Reverb Mic Channel w/Tone Control, Internal Limit Guitar Input, Microphone Input (XLR) CD/AUX Input, Headphones/Line Ou 267(W) x 318(H) x 241(D) (mm)

T35 Troubadour

10" Coaxial Speaker (with tweeter)
Ported Bass Reflection Cabinet, Tilt-up System 3 Band Eq w/Sweepable Mid Chorus w/Depth & Speed Control, Reverb Mic Channel w/Tone Control, Internal Limite Guitar Input, Microphone Input (XLR) CD/AUX Input, Headphones Out, Stereo Balance ine Out,Foot Switch Jack (Chorus/Re 325(W) x 396(H) x 304(D) (mm)

T80 Troubadour


13.4ka

output power 80W speaker unit 2 x 8" lbanez custom speaker w/Piezo tweeter Closed-back cabinet w/Tilt-up System Mic. CH.: Line/Mic. Select, Phantom Power Select Volume, Treble, Middle, Bass, Chorus, Reverb i/o's Phones Out, Aux In, Line Out (Stereo), Footswitch (Chorus

Notch Filter, Phase Invert, Mute, Master Volume, Aux Volume nstrument CH.: Volume, Treble, Middle, Bass, Chorus, Reve everb, Notch Filter, Phase, Mute) 60(W) x 340(D) x 475(H) (mm)

Dimensions:

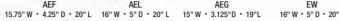
Neck Model	Scale Length	Fretboard Radius	Thickness at 1st Fret	Thickness at 7th Fret	Width at Nut	Width at Body Joint
AC	634mm	300mm	22mm	24mm	44.5mm	57mm
AEB	812.8mm	300mm	23.5mm	25.5mm	43.5mm	58mm
AEF	641mm	300mm	20mm	21mm	43mm	55mm
AEG	648mm	300mm	20mm	21mm	43mm	55mm
AEG10NE	650mm	FLAT	21.5mm	22.5mm	46mm	58mm
AEL	650mm	340mm	21mm	23mm	43mm	55mm
AEL2012	650mm	340mm	21mm	23mm	48mm	60mm
AW	648mm	300mm	22mm	24mm	43mm	55mm
DT	571mm	300mm	20mm	21mm	43mm	54mm
EP	643mm	300mm	20mm	21mm	43mm	55mm
EW/EWC	641mm	300mm	20mm	21mm	43mm	55mm
EW2012E	641mm	300mm	21mm	22mm	48mm	60mm
EWB	863.6mm	340mm	21mm	22.5mm	43.5mm	58mm
EWB205	863.6mm	340mm	21mm	22.5mm	47mm	63.5mm
EWN	641mm	FLAT	21mm	22mm	46mm	58mm
GA	650mm	FLAT	22mm	24mm	52mm	63.5mm
GA5TCE	650mm	FLAT	21mm	22.5mm	46mm	58mm
IJAE5BK	648mm	300mm	20mm	21mm	43mm	55mm
IJC30	590mm	FLAT	21mm	23mm	46mm	60mm
IJV100S	648mm	300mm	20mm	21mm	43mm	55mm
IJV50	648mm	300mm	20mm	21mm	43mm	55mm
IJV30	560mm	300mm	20mm	21mm	43mm	54mm
JSA	641mm	300mm	20mm	21mm	43mm	55.4mm
MANDOLIN (F-STYLE)	350mm	FLAT	22.5mm	24.5mm	30mm	40mm
MANDOLIN (A-STYLE)	350mm	FLAT	22mm	24.5mm	30mm	40mm
MONTAGE	641mm	300mm	20mm	21mm	43mm	55mm
PF/PC	648mm	300mm	20mm	21mm	43mm	55mm
SGT/SGE	648mm	300mm	20mm	21mm	43mm	55mm
SGT122	648mm	300mm	21mm	23mm	48mm	59mm
TCY	648mm	300mm	20mm	21mm	43mm	55mm
TCM	641mm	300mm	20mm	21mm	43mm	55.4mm
UEW	382mm	FLAT	17.6mm	20.6mm	35mm	44mm
UKC10	382mm	FLAT	17.6mm	20.6mm	35mm	44mm
UKS10	350mm	FLAT	17.6mm	20.6mm	35mm	44mm
UKS50	345mm	FLAT	17.6mm	20.6mm	35mm	44mm
V70CE	650mm	300mm	20mm	21mm	43mm	55mm







Body







EWC EWN Montage Classical
15"W · 3.75"D · 19.25"L 15"W · 3"D · 19"L 15.75"W · 4"D · 19.25"L 14.75"W · 4"D · 19"L







Semi-Jumbo





Grand Concert Dreadnought DT 14.75-15"W+4-4.5"D+18.5-19.25"L 15.75"W+4.75"D+20"L 12.5" W+3.5" D+16" L

14" W • 3.25" D • 18" L







ADVANTAGE™ BRIDGE PINS

These pins really are an advantage over old-fashioned pins. Advantage™ pins are easier to take out and easier to put in than standard pins. A special bulbshaped end makes the pin easy to grip and also prevents the pin from being pushed in too far. Best of all, with Advantage™, the pin and string stay put.



STANDARD PINS **ADVANTAGE™ PINS** With standard pins, the ball can Advantage™ bridge pins hold the become caught up on the end string ball where it should be-right of the pin, which can result in under the top for better sound, string slippage during tuning. stability and security.



BALANCED 1/4" & XLR OUTPUTS

Many Ibanez acoustic guitars features both 1/4" and XLR outputs for increased versatility.



Ibanez is proud to feature D'Addario® EXP™ strings on many acoustic guitars and basses. EXP" strings retain brightness three to four times longer than the same uncoated string, while retaining a great natural feel.

IVOREX II™ NUT & SADDLE

lvorex II™ nuts are stronger and more durable than bone and even harder than the original Ivorex. Ivorex II allows brilliant highs and more pronounced lows with less mid-range which makes Ivorex II-fitted guitars perfect for amplification.

Visit **ibanez.com** for complete technical specs, special features and up-to-the-minute updates.

16.125" W · 4.75" D · 20" L 15.75" W · 5"D · 19.25" L 13.5" W · 4"D · 17.5" L 13.75" W · 3.25" D · 17.5" L



Ibanez Artists







Special Thanks to:

Musicians:

Jaryd Tookmanian Noah Young The Mechanicals www.myspace.com/themechanicalsmusic themechanicals.bandcamp.com

Jady Young Convict Gypsy www.myspace.com/convictgypsy

John Paul Selwyn Twilight Music www.myspace.com/johnselwyn

Chris Johnson www.myspace.com/lostincompany

www.ChrisKasper.com

Davitt Terrell **Buoyant Sea** www.myspace.com/buoyantsea

Locations: Cedar Street Studios www.cedarstreetstudios.com